

COMPACT, LOW-FLOW AUTOMATIC FILTER SYSTEM

Technical Specification



Product Description

SafeJet is a low-flow, automatic filter system that protects mechanical seals by handling incoming process water and eliminating impurities that cause seal malfunctions.

Design Features

The SafeJet filter system leverages a reliable, simple and cost-effective design with static self-cleaning strainers and causes no interruption of filtered water reaching mechanical seals during the filtering process.

The SafeJet filter is available in four models:

Filter Model	Capacity gpm (l/min)	Flange Connection Size	Number of Elements
SafeJet 16	42 (160)	DN 50 or ASME 2"	2
SafeJet 23	60 (230)	DN 65 or ASME 2.5"	2
SafeJet 33	87 (330)	DN 80 or ASME 3"	3
SafeJet 50	131 (500)	DN 100 or ASME 4"	4

Key Technical Information

- Flow direction during the filtration process is from the inside outwards
- Impurities are filtered on the filter elements inner surface
- Impurities are automatically flushed from the SafeJet system to the drain by opening flush valves
- Flush is controlled with a timer or pressure difference and the timing can be adjusted

Performance Parameters and Capabilities

Pressure limits 10 barg/150 psig maximum 2 barg/30 psig minimum

Temperature limits 50°C/122°F

Filtration rating 50 microns and above Filter housing 304 stainless steel

316L available as option

Filter elements 316L stainless steel

Backflush cycle time 15 to 30 seconds

Exhaust valve Motorized ball valve

O-rings EPDM material

Expected lead times 12 to 14 weeks after PO placement. six weeks for replacement elements

System requirements Capable of being connected to plant DCS system to monitor data such as pressure

difference (switch on/off information)

Electrical requirements Operates at 50 Hz in Europe, 60 Hz in

Americas. Operates at 220V single phase in Europe and 110V single phase in USA/ Americas. Control voltage: 24V AC

Control box IP 66 in Europe and NEMA 4 IN USA. Also

capable of being sold into oil/gas markets



COMPACT, LOW-FLOW AUTOMATIC FILTER SYSTEM

Technical Specification

Pressure vessel certifications

For Europe, PED rating with CE Mark. For Americas, Middle East and Asia, ASME VIII-1 certification. U- Stamp for oil/gas markets. CRN certification for sale to Canadian provinces on request and UKCA

for UK from 2024.

Connections for piping

For flanges: DIN connections in Europe and ASME connections in Americas/Asia. For piping: BSP threads for Europe/Asia and NPT threads for North America

PRC

REACH, RoHS for Europe, others. TSCA/

EPA Section 6(h) for USA

Provided Documents

- Instruction and Operating Manual
- Drawings
- Certificate of Conformity
- 3.1 Material certificate for wetted parts

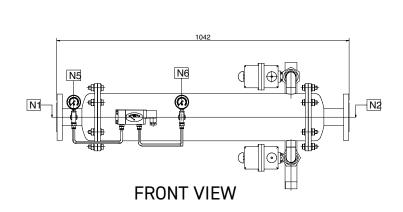
Spare Parts					
Model	Filter Element, 50 microns	Exhaust Valve (1 inch) with Actuator	Flow Switch	Pressure Differential Switch	
SafeJet 16	2	2	1	1	
SafeJet 23	2	2	1	1	
SafeJet 33	3	3	1	1	
SafeJet 50	4	4	1	1	

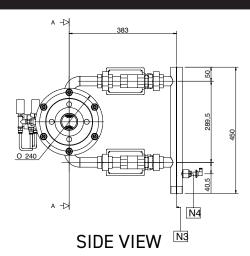


COMPACT, LOW-FLOW AUTOMATIC FILTER SYSTEM

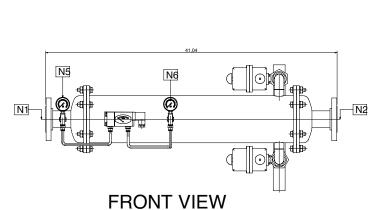
Technical Specification

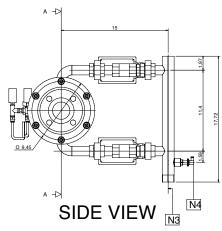
Dimensional Drawings for SafeJet 16 (metric)





Dimensional Drawings for SafeJet 16 (imperial)





Design Data

Test pressure 15 barg/217.5 psig
Design pressure 10 barg/145 psig
Color code Stainless steel
Design temperature 50°C/122°F
Filtration rating 50 micron

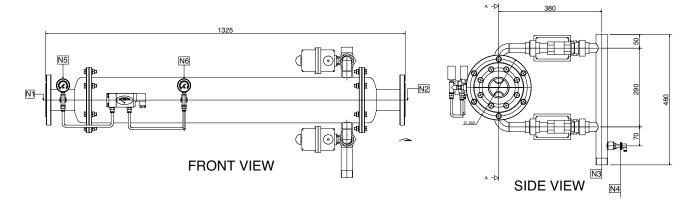
Conne	Connection Table (imperial)				
Mark	Connection	Quantity	Size	Flange Rating	
N1	Inlet	1	DN50 - 2"	B16.5 – 150#	
N2	Outlet	1	DN50 - 2"	B16.5 – 150#	
N3	Drain	1	DN32 - 1 1/4"	B36.10 - SCH40	
N4	Flow switch	1	DN15 - 1/2"	B16.11 - 3000#	
N5	Pressure gauge	1	DN8 - 1/4"	B16.11 - 3000#	
N6	Pressure gauge	1	DN8 - 1/4"	B16.11 - 3000#	



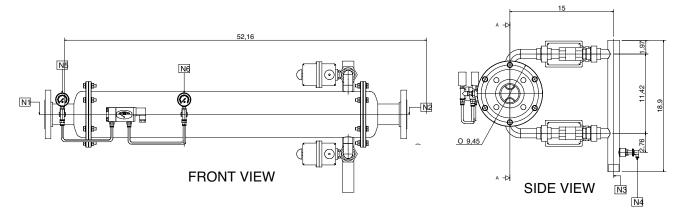
COMPACT, LOW-FLOW AUTOMATIC FILTER SYSTEM

Technical Specification

Dimensional Drawings for SafeJet 23 (metric)



Dimensional Drawings for SafeJet 23 (imperial)



Design Data

Test pressure 15 barg/217.5 psig
Design pressure 10 barg/145 psig
Color code Stainless steel
Design temperature 50°C/122°F
Filtration rating 50 micron

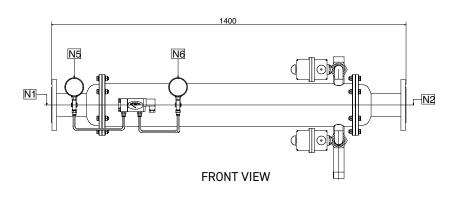
Conne	Connection Table (imperial)					
Mark	Connection	Quantity	Size	Flange Rating		
N1	Inlet	1	DN50 - 2"	B16.5 – 150#		
N2	Outlet	1	DN50 - 2"	B16.5 – 150#		
N3	Drain	1	DN32 - 1 1/4"	B36.10 - SCH40		
N4	Flow switch	1	DN15 - 1/2"	B16.11 - 3000#		
N5	Pressure gauge	1	DN8 - 1/4"	B16.11 - 3000#		
N6	Pressure gauge	1	DN8 - 1/4"	B16.11 - 3000#		

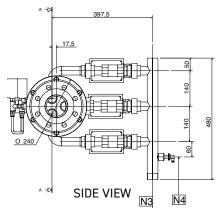


COMPACT, LOW-FLOW AUTOMATIC FILTER SYSTEM

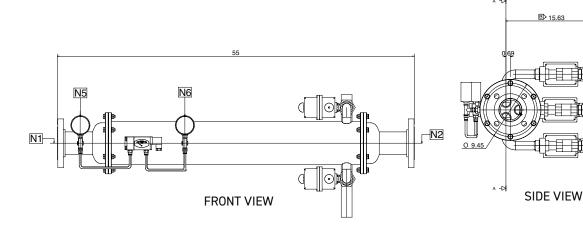
Technical Specification

Dimensional Drawings for SafeJet 33 (metric)





Dimensional Drawings for SafeJet 33 (imperial)



Design Data

Test pressure15 barg/217.5 psigDesign pressure10 barg/145 psigColor codeStainless steelDesign temperature50°C/122°FFiltration rating50 micron

Conne	Connection Table (imperial)					
Mark	Connection	Quantity	Size	Flange Rating		
N1	Inlet	1	DN50 - 2"	B16.5 - 150#		
N2	Outlet	1	DN50 - 2"	B16.5 – 150#		
N3	Drain	1	DN32 - 1 1/4"	B36.10 - SCH40		
N4	Flow switch	1	DN15 - 1/2"	B16.11 - 3000#		
N5	Pressure gauge	1	DN8 - 1/4"	B16.11 - 3000#		
N6	Pressure gauge	1	DN8 - 1/4"	B16.11 - 3000#		

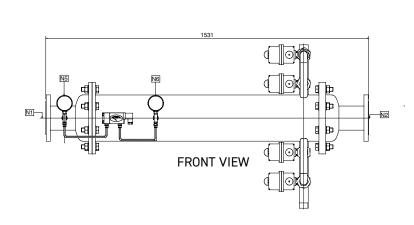
N4

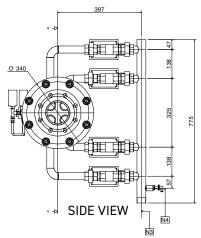


COMPACT, LOW-FLOW AUTOMATIC FILTER SYSTEM

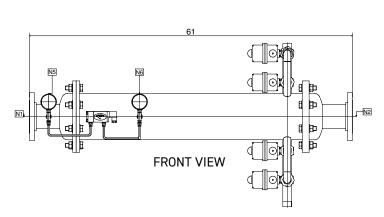
Technical Specification

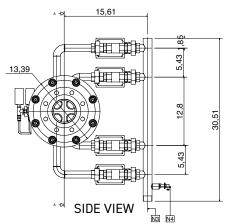
Dimensional Drawings for SafeJet 50 (metric)





Dimensional Drawings for SafeJet 50 (imperial)





Design Data

Test pressure 15 barg/217.5 psig
Design pressure 10 barg/145 psig
Color code Stainless steel
Design temperature 50°C/122°F
Filtration rating 50 micron

Connection Table (imperial)				
Mark	Connection	Quantity	Size	Flange Rating
N1	Inlet	1	DN50 - 2"	B16.5 - 150#
N2	Outlet	1	DN50 - 2"	B16.5 - 150#
N3	Drain	1	DN32 - 1 1/4"	B36.10 - SCH40
N4	Flow switch	1	DN15 - 1/2"	B16.11 - 3000#
N5	Pressure gauge	1	DN8 - 1/4"	B16.11 - 3000#
N6	Pressure gauge	1	DN8 - 1/4"	B16.11 – 3000#



 North America
 Europe
 Latin America
 Middle East & Africa
 Asia Pacific

 United States of America
 United Kingdom
 Brazil
 United Arab Emirates
 Singapore

 Tel: 1-847-967-2400
 Tel: 44-1753-224000
 Tel: 55-11-3371-2500
 Tel: 971-481-27800
 Tel: 65-6518-1800

If the products featured will be used in a potentially dangerous and/or hazardous process, your John Crane representative should be consulted prior to their selection and use. In the interest of continuous development, John Crane Companies reserve the right to alter designs and specifications without prior notice. It is dangerous to smoke while handling products made from PTFE. Old and new PTFE products must not be incinerated. ISO 9001 and ISO14001 Certified, details available on request.



